MFL5 GLED





APPLICATION

Heavy duty die-cast aluminum housing, arm mount and horizontal lamp unit. Modular design LED and aluminum reflector allows for ease of maintenance. Large light design for walkways, parking lots, street lighting and drive ways. For other general applications where lighting may come into use.

FEATURES:

• Preformed aluminum housing and door frame. Housing is dark bronze polyester powder coat paint finish standard.

Project Name: Type:

- Rubber gasket included to prevent dirt or moisture from outside.
- Anodized specular aluminum reflector with high efficiency, heat and impact resistant clear tempered glass lens.
- EPA : 3.1716 sqft

MOUNTING:

 Provided aluminum arm for square pole mounting or round pole mounting. Wall mount bracket available.

LED:

- High efficient LED modules, components are products of Samsung LEDs.
- High safety with complete waterproof and thermal emission of LED Module. IP67 rated.
- 5000K color temperature standard.
- Color Rendering Index: 82+ Ra.
- Input Voltage: 24Vdc
- 60°/120° Beam Angle.
- 50,000 hours.

ELECTRICAL:

- High power factor electronic driver, operate from a 90 ~ 305 Vac input range, 50 / 60 Hz.
- Features include over voltage protection, surge, short circuit protection and over load protection.
- All-Round Protection: OVP, SCP, OTP.
- Class 2 (60W & 90W only) and SELV.
- Power Factor: typical > 0.92Optional 1-10V dimmable driver.
- (Dimmer supplied by others)Operating temperature:
- -22°F (-30°C) ~ 122°F (50°C).
 UL8750, UL1012, UL1310 Class 2, CSA-C22.2 No. 107.1, CSA C22.2 NO. 223-M91 Class 2

LISTING:

- UL/ CUL listed.
- Listed to UL 1598 and UL 8750.
- RoHS.
- Tested to IESNA LM80 standards.
- · Suitable for wet locations.
- 5 years limited warranty.
- 7 or 10 years limited warranty. (optional) ⁵
- ARRA compliant.

SPECIFICATION

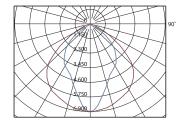
	GLED	System Wattage 1	Color Temp.	Lumen (125.9 lm/W) ¹	Driver input AC Voltage	Driver Output Current ¹
MFL5	90 LEDs	90W	5000k (Std.)	11331	90-305Vac	350 mA
	100 LEDs	100W	5000k (Std.)	12590	90-305Vac	2.1 A
	120 LEDs	120W	5000k (Std.)	15108	90-305Vac	350 mA
	150 LEDs	150W	5000k (Std.)	18885	90-305Vac	3.1 A

1. Nominal

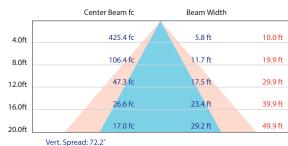
LED Driver: Non-dimmable driver standard, optional dimmable driver 1-10V

Distribution Data (MFL5-120GLED-50-W)

Polar Candela Distribution



Illuminance at a Distance

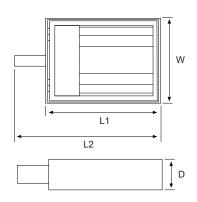


Horiz. Spread: 102.5

1

LED SHOE BOX AREA LIGHTING

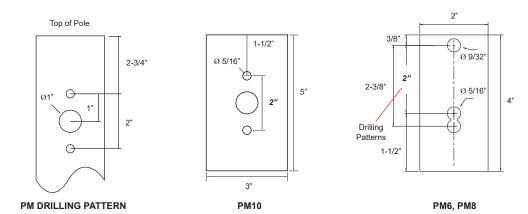
MFL5 GLED



Specifications: MFL5

Length 1 : 22 (559) Length 2 : 28 (711) Width: 16-1/2 (419) Depth: 8 (204) Weight: 27.88 lbs (12.65 kg)

All dimensions are in inches (millimeters).



ORDERING INFORMATION

EXAMPLE: MFL5-90GLED-50K-UNV-PM6R-BZ

MODEL	LED		COLOR TEMP.		DISTRIBUTION		VOLTAGE		MOUNTING	
MFL5	90GLED 100G5LED 120GLED 150G5LED	90W LED 100W LED 120W LED 150W LED	-35K -40K -50K	3500K ⁴ 4000K ⁴ 5000K (Std.)	(Blank)	Wide (Std.)	UNV 347 480	120-277V (Std.) 347V 480V	PM6S PM8R PM8S	6" Long Round Pole Mount Arm 6" Long Square Pole Mount Arm 8" Long Round Pole Mount Arm 8" Long Square Pole Mount Arm 10" Long Round Pole Mount Arm ^{1,2}

	FINISH	OPTIONS		
BZ	Dark Bronze (Std.) * Available custom color (RAL) Please provide us with the RAL number. * Non-standard finish with extra charge.	F1 F2 VS HS6 HS12 DM 07W 010W BG	Single Fuse (120, 277 or 347V only) ³ Double Fuse (208, 240 or 480V only) ³ Visor Shield House Shield 6" Deep House Shield 12" Deep Dimming, 1-10V DIM (10-100%) Optional 7 Years Limited Warranty ⁵ Optional 10 Years Limited Warranty ⁵ Bird Guard, Stainless Steel Spikes	

NOTES: 1. 10" arm required when two or more luminaires are oriented on a 90° drilling pattern. 2. 2 or 4pcs in 90 degree installation on 4" round pole is not available.

Wust specify voltage.
 Not available with GLED.
 This limited warranty covers electrical parts only and does not apply to labor, equipment lease, or defect from improper installation or operation.

