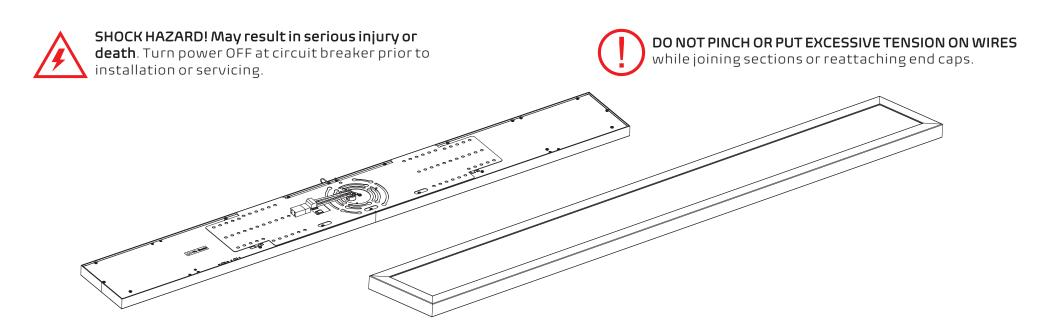


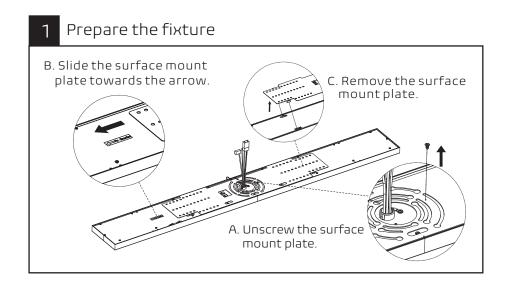
Safety & Warnings!

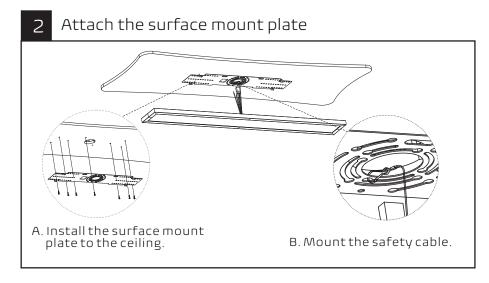
- 1.Read all instructions.
- 2.Install in accordance with national and local electrical code regulations.
- 3. This product is intended to be installed and serviced by a qualified, licensed electrician.
- 4.Do not install in wet locations. For dry and damp use only.
- 5. Turn off electrical power before installing or servicing fixture in any way.
- 6.To reduce the risk of fire and overheating, make sure all connections are tight.
- 7. Follow label information and instructions concerning Wet or Damp Locations, installation near combustible materials, insulation, building materials, and proper lamping. Do not install in areas subject to combustible vapors or gases.

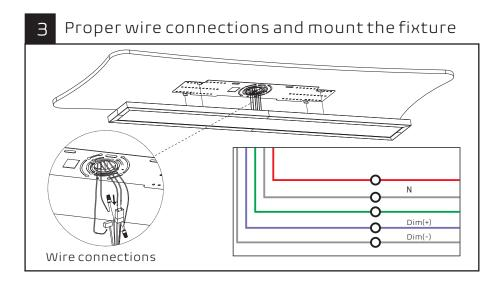




Installation Instructions EP LED (Surface & Recessed)









Installation Instructions EP LED (Surface & Recessed)

