## SIODL

8', 12' (DISCONTINUED)





#### **APPLICATION**

Architectural indoor, direct/indirect suspended light for T5, T5HO and T8 fluorescent lamps. Reflection from the ceiling creates soft and diffused lighting that ensures maximum visual comfort and balanced shadows. It can be installed individually or in a continuous line. Ideal (for use) for general office, bank, retail and educational environments.



#### **FEATURES:**

- Die formed 20 gauge cold-rolled steel housing.
   Flat steel end plate standard. Powder coated for a long life finish. White finish is standard. Die cast aluminum spade end cap optional.
- 4' individual fixture sections for nominal suspension spacing of 4'. Using 4' section can be joined to form longer length fixtures.
- Semi-specular aluminum louvers (AL) (standard), white painted steel baffle (WBL), Optional Opal White Diffuser (OP) overlay.
- Die formed high-reflective white reflector is standard.
   Optional anodized specular aluminum reflector.
- · Uplight and downlight distribution.
- · Textured matte white polyester powder paint.

#### MOUNTING:

 Provided with a standard 48" length aircraft cable mount kit for suspended mounting.

#### LAMP:

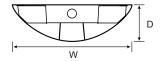
- Medium Bi-Pin twist-lock lamp sockets.
- Pressure-lock lamp holders or easy twist lock lamp sockets.
- · Lamps not included.

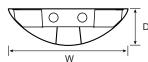
#### **ELECTRICAL:**

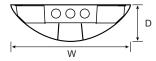
- Standard ballast for T8 is high power factor instant start electronic ballast, sound rate A, minimum starting temperature 0°F (-18°C), <10% THD, and input voltage ranges of 120 to 277 volts.
- Standard ballast for T5 or T5HO is high power factor programmed start electronic ballast, sound rate A, minimum starting temperature 0°F (-18°C), <10% THD, and input voltage ranges of 120 to 277 volts.
- · Ballast disconnect plug is provided as standard.

#### LISTING:

- · UL / CUL listed.
- UL listed for dry & damp location.
- ARRA compliant.







#### Specifications: SIODL 4'

Length: 48 (1220) Width: 9 (229) Depth: 3 (76) Weight:

SIODL-R4: 16.09 lbs (7.3 kg)

All dimensions are in inches (millimeters).



### **ARCHITECTURAL** LINEAR SUSPENDED-DUAL LOUVER

# SIODL

### ORDERING INFORMATION

### EXAMPLE: SIODL-12-R4-T232-UNV-LTD3-X1-AC48

MODEL	ROW		SECTION 1		# OF LAMPS	LAMP TYPE		REFLECTOR	
SIODL	xx Increments Total Row Lengths		R4	4' Length	1 2 3	28T5 25T8 28T8 32 54T5HO NOTE: "T" for Example: SIO	F25T8 (48") F28T8 (48") F32T8 (48") F54T5HO (46") tandem unit, add T.	(Blank)	White Reflector

LOUVER		BALLAST		VOLTAGE		EM SECTION 2		FINISH	
(Blank) WBL OP	Semi Specular (Std.) White Blade Semi Specular Louver with White Acrylic Overlay	(Blank)  LBF HBF PS LPS HPS	Standard NBF T8 Instant Start (IS), or T5 Programmed Start (PS) T8 Electronic, IS, LBF T8 Electronic, IS, HBF T8 Electronic, PS, NBF T8 Electronic, PS, LBF T8/T5 Electronic, PS, LBF **NBF: Normal Ballast Factor **LBF: Low Ballast Factor **HBF: High Ballast Factor	UNV 120 277 347	120-277V (Std.) 120V 277V 347V	(Blank) 1SE 2SE xSE	None EM 1 Section 2 Section x Section		Matte White (Std.) Light Gray  tom color (RAL) le us with the RAL number.

OPTIONS					LING TYPE	SUSPENSION LENGTH		
AB EMC DM GLR MS	Two Ballast AB Switch Emergency Ballast <sup>2</sup> CEC compliant EM <sup>6</sup> Dimming Ballast <sup>3</sup> In Line Fuse <sup>4</sup> Integrated Occupancy Sensor with Hold-Off Daylighting Spade End Cap	DC BLK DL LTD1 LTD2 BSC COC	Dust Cover Black Cord Set Damp Location Label Fully Downlight, White Aluminum Solid Cover Soft Uplight, Prismatic Acrylic Cover Straight Connector <sup>5</sup> Separated EM feed for City of Chicago code compliance	X1 X2	T-bar ceiling Hard ceiling	AC48 AC96 AC120 AC150	Adjustable Aircraft Cable Canopy 48"L Adjustable Aircraft Cable Canopy 96"L Adjustable Aircraft Cable Canopy 120"L Adjustable Aircraft Cable Canopy 150"L *Contact Factory for more suspension options.	

- 1. No need to select, if same as row length and section length.
- EM is installed in last 4' of luminaire sections.
   Separate section required for 2SE or specified.
   Emergency Ballast options, see page 390.
- Emergency Ballast options, see page 390.

  3. Dimming Ballast options, see page 391.

  4. Must specify voltage, not available with 347V.

  5. Must be used with SPE.

  6. Check with factory for more details.

